

University of Louisiana at Lafayette

Custom Benchmarking Data Report for Students February 24, 2023



University of Louisiana at Lafayette

Custom Benchmarking Data Report for Students

3	Introduction
4	Tell Us About Yourself
9	Current United States Military and Veterans
20	Students with a Disability
34	Religion/Political Views
46	LGBTQIA+ Students
57	People of Color
63	International Students
73	Campus Diversity
89	Personal Experiences of Discrimination/Bias/Harassment
98	Safety on Campus and in the Community
105	Student Outreach
114	Overall Campus Experience
130	Student Demographics

Introduction

In Fall 2022, University of Louisiana at Lafayette partnered with Campus Climate Surveys, LLC to conduct a comprehensive campus climate survey for employees and students. The Viewfinder® Campus Climate Survey for Administrators, Faculty, and Staff and the Viewfinder® Campus Climate Survey for Students were administered.

Understanding your campus's climate is an important step toward ensuring your institution's future success — and that of your employees and students. Viewfinder® Campus Climate Surveys are designed to help colleges and universities measure and assess both their strengths and weaknesses around diversity and inclusion efforts for administrators, faculty, staff and students. Survey results provide insight into the factors that shape the experiences and perceptions of diverse individuals on campus. Doing so helps institutions create an environment where everyone feels safe, welcome, valued and respected.


The following University of Louisiana at Lafayette Custom Benchmarking Data Report for Students, prepared by Campus Climate Surveys, LLC, is a summary of the results from data collected on the Viewfinder® Campus Climate Survey for Students. The results are shown in comparison to other institutions selected by The University of Louisiana at Lafayette deemed to be among their peers. There are four peer institutions that previously administered Viewfinder® campus climate surveys that are included in this report. They include Arkansas State University, University of South Alabama, Northern Illinois University, and Western Michigan University. Because each institution has the opportunity to customize their survey questions, some of the questions may not match for each of the peer schools and, therefore, are not included in this report. This report includes thirteen sections from the Viewfinder® Campus Climate Survey for Students that examines various aspects of campus diversity, equity, and inclusion.

All information and data included in this report may not represent the views of the entirety of the populations at University of Louisiana at Lafayette or its peer institutions, and only represent the views, opinions, and experiences of those who participated in the surveys.

Viewfinder® Campus Climate Surveys include the opportunity for respondents to provide open-ended responses at the end of some of the questions. However, those responses are not included in this report.

Disclaimer

Campus Climate Surveys, LLC makes no interpretations, determinations, or inferences from the campus climate surveys results or data used in the compilation of this report. Campus Climate Surveys, LLC is not responsible for any errors or omissions in this report or any liability resulting from the use or misuse of the information contained in this report.



Tell Us About Yourself

Which type of student are you? Check all that apply.

	University of Louisiana at Lafayette	Peer Institutions
Part-time	9.39%	16.18%
Full-time (over 12 hours)	89.49%	81.47%
First-generation	28.54%	23.93%
Transfer	7.63%	16.52%
Commuter	16.65%	16.81%
Pell grant	19.90%	12.73%

Which level of degree are you currently pursuing?

	University of Louisiana at Lafayette	Peer Institutions
Associate	1.88%	0.45%
Bachelor's	76.57%	68.62%
Master's	13.66%	23.51%
Doctoral	7.89%	6.88%

If you are an undergraduate student, what is your classification?

	Louisiana at Lafayette	Peer Institutions
First year	39.12%	21.72%
Second year	18.11%	18.74%
Third year	17.50%	25.76%
Fourth year	17.35%	23.51%
Fifth or more years	7.91%	10.28%

Why did you choose to attend our institution?

	University of Louisiana at Lafayette	Peer Institutions
Academic reputation	37.04%	30.83%
Distance to/from home	63.86%	58.92%
Clubs/organizations that interest me	12.01%	7.19%
College sports reputation	2.55%	3.20%
Community service opportunities	3.19%	1.73%
Cost of attendance	38.95%	54.46%
Credits transferred from another school	19.28%	23.30%
Faculty diversity	3.96%	6.46%
Student diversity	17.37%	15.91%
Campus commitment to diversity	7.15%	5.79%
Family member is an alum	16.73%	11.05%
Family member works here	3.19%	1.93%
Geographic location	15.96%	12.78%
Greek life	5.11%	1.60%
High post-graduation job placement rate	6.51%	6.32%
International reputation	3.32%	4.06%
Internship opportunities	4.73%	8.66%
Offers program or degree in my field of interest	32.82%	32.42%
Parents gave me no other choice	2.17%	2.66%
Received a scholarship	36.65%	29.16%
Research opportunities	10.60%	8.52%
Size of school	28.99%	17.44%
Study abroad opportunities	6.00%	5.06%
Work-study opportunities	8.94%	6.99%

How are you paying for your education? Check all that apply.

	University of Louisiana at Lafayette	Peer Institutions
Family contributions	43.04%	38.97%
Part-time employment	29.37%	32.14%
Full-time employment	9.83%	16.06%
GI Bill	2.55%	3.63%
Grants	35.12%	27.70%
Inheritance	1.02%	1.14%
Loans	42.66%	51.44%
Merit scholarships	32.06%	26.44%
Other scholarships	34.99%	30.17%
Personal savings	24.52%	30.72%
Work-study	11.75%	4.81%



Current United States Military and Veterans

Are you currently a member of the United States military or a military veteran?

	University of Louisiana at Lafayette	Peer Institutions
Yes	1.89%	3.41%
No	98.11%	96.59%

Only YES responses continue

How satisfied are you with the following items related to our institution's office for veterans?

Overall services provided

	University of Louisiana at Lafayette	Peer Institutions
Very dissatisfied	7.69%	4.60%
Somewhat dissatisfied	7.69%	6.31%
Neutral	7.69%	16.28%
Somewhat satisfied	23.08%	15.84%
Very satisfied	46.15%	41.34%
N/A	7.69%	15.63%

Physical health services

	University of Louisiana at Lafayette	Peer Institutions
Very dissatisfied	7.69%	1.96%
Somewhat dissatisfied	7.69%	3.16%
Neutral	15.38%	27.77%
Somewhat satisfied	23.08%	11.86%
Very satisfied	46.15%	17.89%
N/A	0.00%	37.35%

Mental health services

	University of Louisiana at Lafayette	Peer Institutions
Very dissatisfied	15.38%	1.99%
Somewhat dissatisfied	7.69%	3.07%
Neutral	15.38%	26.34%
Somewhat satisfied	15.38%	10.29%
Very satisfied	46.15%	20.05%
N/A	0.00%	38.27%

Office hours

	University of Louisiana at Lafayette	Peer Institutions
Very dissatisfied	0.00%	3.21%
Somewhat dissatisfied	7.69%	6.76%
Neutral	30.77%	20.96%
Somewhat satisfied	23.08%	12.82%
Very satisfied	38.46%	32.24%
N/A	0.00%	24.01%

Availability of appointment times

	University of Louisiana at Lafayette	Peer Institutions
Very dissatisfied	0.00%	1.96%
Somewhat dissatisfied	7.69%	7.98%
Neutral	30.77%	21.81%
Somewhat satisfied	15.38%	10.98%
Very satisfied	46.15%	30.72%
N/A	0.00%	26.55%

Number of staff

	University of Louisiana at Lafayette	Peer Institutions
Very dissatisfied	0.00%	3.21%
Somewhat dissatisfied	16.67%	7.49%
Neutral	8.33%	19.66%
Somewhat satisfied	16.67%	11.19%
Very satisfied	58.33%	30.56%
N/A	0.00%	27.89%

Friendliness of staff

	University of Louisiana at Lafayette	Peer Institutions
Very dissatisfied	0.00%	1.62%
Somewhat dissatisfied	7.69%	4.63%
Neutral	7.69%	17.30%
Somewhat satisfied	23.08%	17.08%
Very satisfied	61.54%	41.82%
N/A	0.00%	17.56%

To what extent has the office for veterans facilitated your adjustment to civilian life?

	University of Louisiana at Lafayette	Peer Institutions
Not at all	15.38%	10.45%
Not much	15.38%	8.96%
Neutral	23.08%	17.91%
Somewhat	7.69%	8.96%
Very much	15.38%	10.45%
N/A	23.08%	43.28%

To what extent do you agree or disagree with the following statements?

As a military member/veteran, I feel welcome on campus

	University of Louisiana at Lafayette	Peer Institutions
Strongly disagree	0.00%	2.40%
Disagree	7.69%	5.08%
Neutral	15.38%	19.18%
Agree	7.69%	25.76%
Strongly agree	53.85%	34.51%
N/A	15.38%	13.08%

As a military member/veteran, I feel welcome in the surrounding community

	University of Louisiana at Lafayette	Peer Institutions
Strongly disagree	7.69%	0.97%
Disagree	0.00%	5.06%
Neutral	15.38%	17.70%
Agree	15.38%	24.12%
Strongly agree	46.15%	36.80%
N/A	15.38%	15.37%

As a military member/veteran, I am treated with respect by students

	University of Louisiana at Lafayette	Peer Institutions
Strongly disagree	7.69%	2.01%
Disagree	0.00%	4.68%
Neutral	7.69%	23.76%
Agree	30.77%	22.94%
Strongly agree	38.46%	34.36%
N/A	15.38%	12.26%

As a military member/veteran, I am treated with respect by faculty

	University of Louisiana at Lafayette	Peer Institutions
Strongly disagree	7.69%	2.02%
Disagree	0.00%	3.65%
Neutral	15.38%	19.57%
Agree	15.38%	29.84%
Strongly agree	46.15%	33.93%
N/A	15.38%	11.00%

As a military member/veteran, I am treated with respect by staff

	University of Louisiana at Lafayette	Peer Institutions
Strongly disagree	0.00%	0.97%
Disagree	7.69%	2.02%
Neutral	7.69%	20.73%
Agree	15.38%	28.95%
Strongly agree	53.85%	35.22%
N/A	15.38%	12.12%

As a military member/veteran, I am treated with respect by administrators

	University of Louisiana at Lafayette	Peer Institutions
Strongly disagree	0.00%	2.01%
Disagree	0.00%	2.59%
Neutral	15.38%	24.14%
Agree	23.08%	23.11%
Strongly agree	46.15%	35.31%
N/A	15.38%	12.84%

As a military member/veteran, I feel welcome in the classroom

	University of Louisiana at Lafayette	Peer Institutions
Strongly disagree	7.69%	2.21%
Disagree	7.69%	5.58%
Neutral	7.69%	16.08%
Agree	7.69%	26.05%
Strongly agree	53.85%	36.18%
N/A	15.38%	13.90%

Military members/veterans have organizations/clubs they can join

	University of Louisiana at Lafayette	Peer Institutions
Strongly disagree	7.69%	1.54%
Disagree	7.69%	7.69%
Neutral	15.38%	18.46%
Agree	15.38%	13.85%
Strongly agree	30.77%	33.85%
N/A	23.08%	24.62%



Students with a Disability

Do you have a disability? University of Louisiana at Lafayette Yes 14.87% 9.13% No 85.13% 90.87%

Only YES responses continue

What type of disability do you have? Check all that apply.

	University of Louisiana at Lafayette	Peer Institutions
Deaf/hard of hearing	6.14%	6.32%
Learning disability	23.68%	25.26%
Medical/chronic health condition	26.32%	30.00%
Mobility/orthopedic	7.02%	3.16%
Psychological	44.74%	46.32%
Blind/low vision	5.26%	1.58%
Attention Deficit Hyperactivity Disorder	36.84%	32.11%
Attention Deficit Disorder	20.18%	12.11%
Autism Spectrum Disorder	15.79%	15.79%

Have you previously connected with the office for disability services?

	University of Louisiana at Lafayette	Peer Institutions
Yes	51.26%	57.36%
No	48.74%	42.64%

How satisfied are you with the following items related to our institution's office for disability services?

Overall services provided

	University of Louisiana at Lafayette	Peer Institutions
Very dissatisfied	12.07%	5.63%
Somewhat dissatisfied	5.17%	8.30%
Neutral	10.34%	11.70%
Somewhat satisfied	22.41%	18.60%
Very satisfied	43.10%	43.47%
N/A	6.90%	12.31%

Physical health services

	University of Louisiana at Lafayette	Peer Institutions
Very dissatisfied	7.14%	5.20%
Somewhat dissatisfied	1.79%	3.94%
Neutral	21.43%	19.10%
Somewhat satisfied	8.93%	12.04%
Very satisfied	23.21%	23.63%
N/A	37.50%	36.10%

Mental health services

	University of Louisiana at Lafayette	Peer Institutions
Very dissatisfied	3.45%	6.02%
Somewhat dissatisfied	3.45%	7.03%
Neutral	20.69%	18.14%
Somewhat satisfied	15.52%	13.67%
Very satisfied	24.14%	26.50%
N/A	32.76%	28.64%

Accessibility at the office location

	University of Louisiana at Lafayette	Peer Institutions
Very dissatisfied	3.45%	4.45%
Somewhat dissatisfied	5.17%	5.05%
Neutral	13.79%	16.95%
Somewhat satisfied	17.24%	15.20%
Very satisfied	36.21%	36.37%
N/A	24.14%	21.98%

Availability of appointment times

	University of Louisiana at Lafayette	Peer Institutions
Very dissatisfied	7.02%	4.81%
Somewhat dissatisfied	5.26%	4.71%
Neutral	17.54%	17.02%
Somewhat satisfied	7.02%	18.51%
Very satisfied	49.12%	36.76%
N/A	14.04%	18.19%

Friendliness of staff

	University of Louisiana at Lafayette	Peer Institutions
Very dissatisfied	5.17%	4.55%
Somewhat dissatisfied	6.90%	5.61%
Neutral	5.17%	11.08%
Somewhat satisfied	18.97%	18.45%
Very satisfied	56.90%	45.05%
N/A	6.90%	15.28%

Career/internship placement services

	University of Louisiana at Lafayette	Peer Institutions
Very dissatisfied	7.02%	3.97%
Somewhat dissatisfied	3.51%	2.80%
Neutral	22.81%	21.51%
Somewhat satisfied	8.77%	9.73%
Very satisfied	15.79%	17.29%
N/A	42.11%	44.71%

Space available for accommodated exams

	University of Louisiana at Lafayette	Peer Institutions
Very dissatisfied	8.77%	1.60%
Somewhat dissatisfied	1.75%	3.87%
Neutral	7.02%	14.88%
Somewhat satisfied	14.04%	13.66%
Very satisfied	35.09%	36.28%
N/A	33.33%	29.74%

How well do the services offered at the disability office complement services offered at the following offices?

he writing center		
	University of Louisiana at Lafayette	Peer Institutions
Very Poor	1.72%	0.98%
Poor	0.00%	1.82%
Fair	6.90%	8.45%
Good	20.69%	13.50%
Excellent	13.79%	18.35%
N/A	56.90%	56.90%

e diversity office		
	University of Louisiana at Lafayette	Peer Institutions
Very Poor	0.00%	1.57%
Poor	1.72%	2.15%
Fair	6.90%	7.02%
Good	18.97%	9.93%
Excellent	15.52%	19.29%
N/A	56.90%	60.05%

The career center

	University of Louisiana at Lafayette	Peer Institutions
Very Poor	0.00%	1.80%
Poor	1.72%	2.23%
Fair	8.62%	9.21%
Good	20.69%	10.90%
Excellent	15.52%	18.60%
N/A	53.45%	57.27%

To what extent do you agree or disagree with the following statements?

As a student with a disability, I feel welcome on campus

	University of Louisiana at Lafayette	Peer Institutions
Strongly disagree	3.54%	3.60%
Disagree	7.96%	6.79%
Neutral	28.32%	19.08%
Agree	34.51%	29.79%
Strongly agree	20.35%	33.88%
N/A	5.31%	6.87%

As a student with a disability, I feel welcome in the surrounding community

	University of Louisiana at Lafayette	Peer Institutions
Strongly disagree	3.54%	3.20%
Disagree	14.16%	6.88%
Neutral	21.24%	21.14%
Agree	31.86%	29.07%
Strongly agree	23.01%	31.41%
N/A	6.19%	8.30%

As a student with a disability, I am treated with respect by students

	University of Louisiana at Lafayette	Peer Institutions
Strongly disagree	2.65%	2.66%
Disagree	3.54%	6.74%
Neutral	20.35%	18.83%
Agree	42.48%	30.50%
Strongly agree	25.66%	34.02%
N/A	5.31%	7.26%

As a student with a disability, I am treated with respect by faculty

	University of Louisiana at Lafayette	Peer Institutions
Strongly disagree	4.46%	3.57%
Disagree	5.36%	5.44%
Neutral	16.96%	16.88%
Agree	41.96%	31.64%
Strongly agree	25.89%	35.87%
N/A	5.36%	6.61%

As a student with a disability, I am treated with respect by staff

	University of Louisiana at Lafayette	Peer Institutions
Strongly disagree	2.68%	3.08%
Disagree	3.57%	4.35%
Neutral	20.54%	17.94%
Agree	36.61%	30.10%
Strongly agree	28.57%	36.39%
N/A	8.04%	8.16%

As a student with a disability, I am treated with respect by administrators

	University of Louisiana at Lafayette	Peer Institutions
Strongly disagree	0.89%	4.43%
Disagree	7.14%	5.02%
Neutral	16.96%	17.54%
Agree	39.29%	27.58%
Strongly agree	26.79%	35.13%
N/A	8.93%	10.31%

As a student with a disability, I feel welcome in the classroom

	University of Louisiana at Lafayette	Peer Institutions
Strongly disagree	4.42%	3.63%
Disagree	8.85%	5.60%
Neutral	20.35%	17.87%
Agree	33.63%	30.03%
Strongly agree	26.55%	35.70%
N/A	6.19%	7.17%

Students with a disability have organizations/clubs they can join

	University of Louisiana at Lafayette	Peer Institutions
Strongly disagree	2.68%	5.43%
Disagree	6.25%	8.70%
Neutral	20.54%	14.67%
Agree	25.89%	20.11%
Strongly agree	21.43%	25.54%
N/A	23.21%	25.54%

Campus physical accessibility (doors, restrooms, parking, walkways, elevators, etc.) meets my needs

	University of Louisiana at Lafayette	Peer Institutions
Strongly disagree	3.54%	4.30%
Disagree	7.08%	5.87%
Neutral	11.50%	7.25%
Agree	25.66%	28.04%
Strongly agree	23.01%	31.68%
N/A	29.20%	22.88%

Events I attend on campus are accessible to me

	University of Louisiana at Lafayette	Peer Institutions
Strongly disagree	0.90%	2.41%
Disagree	7.21%	3.75%
Neutral	14.41%	10.40%
Agree	21.62%	28.28%
Strongly agree	27.03%	32.27%
N/A	28.83%	22.91%



Religion/Political Views

What is your religion/spiritual affiliation?

	University of Louisiana at Lafayette	Peer Institutions
Agnostic	13.67%	15.25%
Atheist	8.80%	10.22%
Buddhist	1.08%	1.04%
Christian (other than Roman Catholic)	34.51%	41.46%
Church of Jesus Christ of Latter-day Saints	0.14%	0.56%
Hindu	1.62%	3.01%
Jehovah's Witness	0.27%	0.11%
Jewish	0.68%	0.74%
Muslim	3.38%	2.42%
Protestant	1.89%	2.65%
Roman Catholic	24.22%	10.81%
Scientologist	0.00%	0.14%
Seventh Day Adventist	0.41%	0.19%
Sikh	0.00%	0.11%
Unitarian Universalist	0.27%	0.11%
Prefer not to answer	14.34%	8.92%

To what extent do you agree or disagree with the following statements?

I can openly express my religious/spiritual beliefs on campus

	University of Louisiana at Lafayette	Peer Institutions
Strongly disagree	4.84%	3.81%
Disagree	6.41%	6.76%
Neutral	18.69%	18.10%
Agree	35.29%	33.37%
Strongly agree	24.58%	21.57%
N/A	10.20%	16.40%

I can openly express my religious/spiritual beliefs in the surrounding community

	University of Louisiana at Lafayette	Peer Institutions
Strongly disagree	4.84%	3.80%
Disagree	6.94%	7.25%
Neutral	19.24%	20.32%
Agree	33.25%	32.59%
Strongly agree	26.05%	20.08%
N/A	9.69%	15.96%

My religious/spiritual beliefs are treated with respect by students

	University of Louisiana at Lafayette	Peer Institutions
Strongly disagree	4.71%	2.83%
Disagree	6.94%	5.14%
Neutral	21.86%	22.45%
Agree	35.47%	34.61%
Strongly agree	20.29%	19.40%
N/A	10.73%	15.58%

My religious/spiritual beliefs are treated with respect by faculty

	University of Louisiana at Lafayette	Peer Institutions
Strongly disagree	2.62%	2.38%
Disagree	2.75%	2.97%
Neutral	22.51%	21.48%
Agree	36.52%	34.15%
Strongly agree	22.64%	22.32%
N/A	12.96%	16.72%

My religious/spiritual beliefs are treated with respect by staff

	University of Louisiana at Lafayette	Peer Institutions
Strongly disagree	2.36%	1.97%
Disagree	2.88%	2.21%
Neutral	22.12%	22.69%
Agree	37.17%	33.80%
Strongly agree	21.86%	21.35%
N/A	13.61%	17.99%

My religious/spiritual beliefs are treated with respect by administrators

	University of Louisiana at Lafayette	Peer Institutions
Strongly disagree	2.10%	2.16%
Disagree	2.36%	2.03%
Neutral	22.41%	23.57%
Agree	37.48%	32.24%
Strongly agree	21.36%	20.81%
N/A	14.29%	19.20%

My religious/spiritual beliefs are respected in the classroom

	University of Louisiana at Lafayette	Peer Institutions
Strongly disagree	3.94%	3.06%
Disagree	4.20%	4.21%
Neutral	24.02%	22.52%
Agree	36.22%	33.30%
Strongly agree	19.42%	20.11%
N/A	12.20%	16.80%

Religious/spiritual holidays I celebrate are respected by the campus community

	University of Louisiana at Lafayette	Peer Institutions
Strongly disagree	3.14%	2.43%
Disagree	2.23%	2.92%
Neutral	21.20%	19.95%
Agree	34.29%	30.23%
Strongly agree	22.51%	21.70%
N/A	16.62%	22.77%

Students with my religious/spiritual beliefs have a dedicated space for prayer

	University of Louisiana at Lafayette	Peer Institutions
Strongly disagree	4.98%	4.50%
Disagree	5.11%	4.15%
Neutral	20.71%	24.74%
Agree	21.49%	17.01%
Strongly agree	23.46%	13.42%
N/A	24.25%	36.19%

How would you characterize your political views?

	University of Louisiana at Lafayette	Peer Institutions
Far left	7.04%	9.84%
Liberal	25.63%	28.72%
Middle-of-the-road	24.97%	27.09%
Conservative	16.87%	10.73%
Far right	1.33%	1.70%
Prefer not to answer	24.17%	21.91%

To what extent do you agree or disagree with the following statements?

I can openly express my political views on campus

	University of Louisiana at Lafayette	Peer Institutions
Strongly disagree	9.47%	7.60%
Disagree	13.73%	9.90%
Neutral	28.40%	20.33%
Agree	27.60%	31.43%
Strongly agree	8.00%	16.13%
N/A	12.80%	14.62%

I can openly express my political views in the surrounding community

	University of Louisiana at Lafayette	Peer Institutions
Strongly disagree	8.53%	6.87%
Disagree	14.27%	11.10%
Neutral	30.67%	23.29%
Agree	26.40%	30.51%
Strongly agree	8.40%	13.81%
N/A	11.73%	14.42%

My political views are treated with respect by students

	University of Louisiana at Lafayette	Peer Institutions
Strongly disagree	7.34%	5.55%
Disagree	11.48%	7.90%
Neutral	34.58%	26.12%
Agree	25.63%	31.68%
Strongly agree	7.08%	14.67%
N/A	13.89%	14.08%

My political views are treated with respect by faculty

	University of Louisiana at Lafayette	Peer Institutions
Strongly disagree	4.67%	3.83%
Disagree	5.47%	5.26%
Neutral	33.11%	25.14%
Agree	30.57%	33.58%
Strongly agree	9.48%	17.09%
N/A	16.69%	15.10%

My political views are treated with respect by staff

	University of Louisiana at Lafayette	Peer Institutions
Strongly disagree	4.27%	3.42%
Disagree	3.87%	3.62%
Neutral	35.73%	27.67%
Agree	29.47%	32.25%
Strongly agree	8.67%	16.02%
N/A	18.00%	17.03%

My political views are treated with respect by administrators

	University of Louisiana at Lafayette	Peer Institutions
Strongly disagree	4.01%	3.84%
Disagree	4.55%	3.65%
Neutral	36.50%	28.44%
Agree	27.67%	30.31%
Strongly agree	8.96%	15.48%
N/A	18.32%	18.29%

My political views are respected in the classroom

	University of Louisiana at Lafayette	Peer Institutions
Strongly disagree	6.03%	5.44%
Disagree	7.51%	6.81%
Neutral	36.06%	25.20%
Agree	26.14%	31.68%
Strongly agree	8.58%	15.65%
N/A	15.68%	15.22%



LGBTQIA+ Students

Do you identify as LGBTQIA+?

	University of Louisiana at Lafayette	Peer Institutions
Yes	23.58%	15.75%
No	69.17%	78.07%
Not sure	4.35%	3.52%
Prefer not to answer	2.90%	2.67%

Only YES and NOT SURE responses continue

How satisfied are you with the following items related to our institution's level of support for LGBTQIA+ students?

Overall services provided

	University of Louisiana at Lafayette	Peer Institutions
Very dissatisfied	2.88%	2.58%
Somewhat dissatisfied	10.58%	5.48%
Neutral	24.52%	25.13%
Somewhat satisfied	28.37%	24.88%
Very satisfied	21.15%	15.49%
N/A	12.50%	26.45%

Transgender services

	University of Louisiana at Lafayette	Peer Institutions
Very dissatisfied	5.83%	4.06%
Somewhat dissatisfied	11.65%	5.37%
Neutral	21.84%	19.56%
Somewhat satisfied	12.14%	10.79%
Very satisfied	6.80%	8.27%
N/A	41.75%	51.94%

Mental health services

	University of Louisiana at Lafayette	Peer Institutions
Very dissatisfied	7.73%	3.99%
Somewhat dissatisfied	13.53%	10.23%
Neutral	20.77%	17.54%
Somewhat satisfied	19.32%	23.13%
Very satisfied	25.12%	15.96%
N/A	13.53%	29.15%

Support services (mentoring, support groups)

	University of Louisiana at Lafayette	Peer Institutions
Very dissatisfied	3.40%	3.22%
Somewhat dissatisfied	11.65%	5.78%
Neutral	21.36%	23.28%
Somewhat satisfied	23.30%	18.68%
Very satisfied	21.84%	15.26%
N/A	18.45%	33.78%

To what extent do you agree or disagree with the following statements?

I can openly express my gender identity/expression on campus

	University of Louisiana at Lafayette	Peer Institutions
Strongly disagree	3.38%	3.67%
Disagree	9.66%	5.13%
Neutral	15.94%	12.08%
Agree	30.92%	34.45%
Strongly agree	28.99%	30.85%
N/A	11.11%	13.83%

I can openly express my sexual identity/orientation on campus

	University of Louisiana at Lafayette	Peer Institutions
Strongly disagree	3.40%	3.70%
Disagree	11.17%	7.05%
Neutral	16.99%	15.71%
Agree	33.98%	37.92%
Strongly agree	29.61%	26.13%
N/A	4.85%	9.50%

I can openly express my gender identity/expression in the surrounding community

	University of Louisiana at Lafayette	Peer Institutions
Strongly disagree	6.76%	7.33%
Disagree	14.98%	8.95%
Neutral	20.77%	15.66%
Agree	24.64%	28.97%
Strongly agree	20.77%	24.98%
N/A	12.08%	14.12%

I can openly express my sexual identity/orientation in the surrounding community

	University of Louisiana at Lafayette	Peer Institutions
Strongly disagree	7.77%	8.52%
Disagree	17.48%	13.88%
Neutral	26.70%	19.84%
Agree	22.82%	29.96%
Strongly agree	19.42%	18.13%
N/A	5.83%	9.66%

My gender identity/expression is treated with respect by students

	University of Louisiana at Lafayette	Peer Institutions
Strongly disagree	2.42%	3.02%
Disagree	7.73%	3.93%
Neutral	20.29%	16.09%
Agree	34.78%	34.02%
Strongly agree	22.22%	27.94%
N/A	12.56%	15.00%

My sexual identity/orientation is treated with respect by students

	University of Louisiana at Lafayette	Peer Institutions
Strongly disagree	2.90%	2.85%
Disagree	6.28%	4.06%
Neutral	23.67%	19.41%
Agree	37.68%	37.78%
Strongly agree	23.19%	25.29%
N/A	6.28%	10.62%

My gender identity/expression is treated with respect by faculty

	University of Louisiana at Lafayette	Peer Institutions	
Strongly disagree	0.97%	1.77%	
Disagree	2.90%	3.12%	
Neutral	22.22%	17.26%	
Agree	33.33%	32.03%	
Strongly agree	28.02%	28.81%	
N/A	12.56%	17.00%	

My sexual identity/orientation is treated with respect by faculty

	University of Louisiana at Lafayette	Peer Institutions
Strongly disagree	0.49%	1.70%
Disagree	1.46%	2.01%
Neutral	22.82%	19.23%
Agree	38.35%	34.93%
Strongly agree	27.67%	26.45%
N/A	9.22%	15.68%

My gender identity/expression is treated with respect by staff

	University of Louisiana at Lafayette	Peer Institutions
Strongly disagree	0.48%	2.31%
Disagree	2.90%	2.69%
Neutral	23.19%	18.32%
Agree	29.95%	31.52%
Strongly agree	28.02%	27.17%
N/A	15.46%	18.00%

My sexual identity/orientation is treated with respect by staff

	University of Louisiana at Lafayette	Peer Institutions
Strongly disagree	0.48%	1.70%
Disagree	0.97%	2.00%
Neutral	27.54%	21.74%
Agree	33.82%	34.40%
Strongly agree	26.57%	23.69%
N/A	10.63%	16.46%

My gender identity/expression is treated with respect by administrators

	University of Louisiana at Lafayette	Peer Institutions
Strongly disagree	0.97%	2.18%
Disagree	3.86%	2.15%
Neutral	21.26%	21.07%
Agree	30.92%	27.89%
Strongly agree	26.57%	26.37%
N/A	16.43%	20.34%

My sexual identity/orientation is treated with respect by administrators

	University of Louisiana at Lafayette	Peer Institutions
Strongly disagree	0.97%	1.90%
Disagree	2.90%	2.20%
Neutral	25.60%	23.08%
Agree	32.85%	30.75%
Strongly agree	26.57%	23.29%
N/A	11.11%	18.79%

My gender identity/expression is treated with respect in the classroom

	University of Louisiana at Lafayette	Peer Institutions
Strongly disagree	0.97%	2.52%
Disagree	3.86%	2.96%
Neutral	23.19%	15.86%
Agree	34.78%	34.17%
Strongly agree	24.64%	28.95%
N/A	12.56%	15.56%

My sexual identity/orientation is treated with respect in the classroom

	University of Louisiana at Lafayette	Peer Institutions
Strongly disagree	1.93%	2.17%
Disagree	2.90%	2.86%
Neutral	24.64%	19.61%
Agree	39.13%	36.98%
Strongly agree	22.71%	25.89%
N/A	8.70%	12.49%



People of Color

Are you a person of color? University of Louisiana at Lafayette Yes 40.00% 76.33%

Only YES responses continue

To what extent do you agree or disagree with the following statements?

As a person of color, I feel welcome on campus

	University of Louisiana at Lafayette	Peer Institutions
Strongly disagree	1.69%	2.69%
Disagree	4.73%	6.74%
Neutral	18.24%	16.93%
Agree	47.64%	40.41%
Strongly agree	24.66%	25.59%
N/A	3.04%	7.64%

As a person of color, I feel welcome in the surrounding community

University of Louisiana at Lafayette	Peer Institutions
1.69%	2.31%
5.76%	9.69%
21.02%	22.58%
45.76%	35.44%
23.05%	21.85%
2.71%	8.13%
	Louisiana at Lafayette 1.69% 5.76% 21.02% 45.76% 23.05%

As a person of color, I am treated with respect by students

	University of Louisiana at Lafayette	Peer Institutions
Strongly disagree	1.36%	1.45%
Disagree	2.71%	5.85%
Neutral	15.93%	20.69%
Agree	51.19%	40.49%
Strongly agree	26.44%	26.44%
N/A	2.37%	5.08%

As a person of color, I am treated with respect by faculty

	University of Louisiana at Lafayette	Peer Institutions
Strongly disagree	1.36%	2.38%
Disagree	3.73%	4.51%
Neutral	14.24%	17.25%
Agree	51.53%	40.99%
Strongly agree	26.44%	30.18%
N/A	2.71%	4.70%

As a person of color, I am treated with respect by staff

	University of Louisiana at Lafayette	Peer Institutions
Strongly disagree	1.36%	1.84%
Disagree	2.03%	3.86%
Neutral	14.24%	18.02%
Agree	50.51%	42.08%
Strongly agree	28.47%	28.76%
N/A	3.39%	5.44%

As a person of color, I am treated with respect by administrators

	University of Louisiana at Lafayette	Peer Institutions
Strongly disagree	2.04%	2.98%
Disagree	2.04%	4.20%
Neutral	17.69%	18.84%
Agree	47.28%	38.81%
Strongly agree	27.55%	28.65%
N/A	3.40%	6.53%

As a person of color, I feel welcome in the classroom

	University of Louisiana at Lafayette	Peer Institutions
Strongly disagree	1.69%	2.44%
Disagree	2.71%	4.38%
Neutral	14.58%	16.27%
Agree	50.51%	43.37%
Strongly agree	27.12%	27.50%
N/A	3.39%	6.04%



International Students

Are you an international student? University of Louisiana at Lafayette Yes 8.19% 6.44% No 91.81% 93.57%

Only YES responses continue

How satisfied are you with the following items related to our institution's office for international students?

Overall services provided

	University of Louisiana at Lafayette	Peer Institutions
Very dissatisfied	6.67%	2.83%
Somewhat dissatisfied	5.00%	4.23%
Neutral	10.00%	13.36%
Somewhat satisfied	26.67%	38.15%
Very satisfied	51.67%	37.33%
N/A	0.00%	4.10%

Office hours

	University of Louisiana at Lafayette	Peer Institutions
Very dissatisfied	5.00%	2.70%
Somewhat dissatisfied	5.00%	5.67%
Neutral	15.00%	19.79%
Somewhat satisfied	23.33%	28.70%
Very satisfied	51.67%	37.68%
N/A	0.00%	5.47%

Availability of appointment times

	University of Louisiana at Lafayette	Peer Institutions
Very dissatisfied	6.67%	2.58%
Somewhat dissatisfied	3.33%	4.01%
Neutral	6.67%	17.19%
Somewhat satisfied	28.33%	30.07%
Very satisfied	53.33%	41.13%
N/A	1.67%	5.02%

Number of staff

	University of Louisiana at Lafayette	Peer Institutions
Very dissatisfied	10.00%	2.42%
Somewhat dissatisfied	6.67%	6.41%
Neutral	20.00%	20.73%
Somewhat satisfied	23.33%	28.09%
Very satisfied	38.33%	36.17%
N/A	1.67%	6.18%

Friendliness of staff University of Peer Louisiana at Institutions Lafayette Very dissatisfied 6.67% 2.77% Somewhat dissatisfied 0.00% 4.90% Neutral 13.33% 11.85% Somewhat satisfied 16.67% 22.65% Very satisfied 61.67% 55.57% N/A 1.67% 2.25%

anguage services		
	University of Louisiana at Lafayette	Peer Institutions
Very dissatisfied	6.78%	1.98%
Somewhat dissatisfied	1.69%	3.49%
Neutral	22.03%	19.87%
Somewhat satisfied	22.03%	23.77%
Very satisfied	37.29%	38.53%
N/A	10.17%	12.37%

riting services		
	University of Louisiana at Lafayette	Peer Institutions
Very dissatisfied	6.67%	2.96%
Somewhat dissatisfied	1.67%	4.24%
Neutral	28.33%	21.27%
Somewhat satisfied	20.00%	20.12%

31.67%

11.67%

35.69%

15.72%

Very satisfied

N/A

Tutoring		
	University of Louisiana at Lafayette	Peer Institutions
Very dissatisfied	6.67%	1.82%
Somewhat dissatisfied	0.00%	3.37%
Neutral	33.33%	21.48%
Somewhat satisfied	16.67%	19.54%
Very satisfied	30.00%	32.76%
N/A	13.33%	21.03%

To what extent do you agree or disagree with the following statements?

As an international student, I feel welcome on campus

	University of Louisiana at Lafayette	Peer Institutions
Strongly disagree	6.67%	2.08%
Disagree	3.33%	4.01%
Neutral	8.33%	15.53%
Agree	38.33%	35.33%
Strongly agree	43.33%	39.46%
N/A	0.00%	3.59%

As an international student, I feel welcome in the surrounding community

	University of Louisiana at Lafayette	Peer Institutions
Strongly disagree	6.67%	1.08%
Disagree	3.33%	7.59%
Neutral	11.67%	19.99%
Agree	38.33%	33.80%
Strongly agree	40.00%	33.45%
N/A	0.00%	4.10%

As an international student, I am treated with respect by students

	University of Louisiana at Lafayette	Peer Institutions
Strongly disagree	5.00%	1.74%
Disagree	1.67%	3.43%
Neutral	20.00%	19.03%
Agree	40.00%	34.25%
Strongly agree	33.33%	37.11%
N/A	0.00%	4.46%

As an international student, I am treated with respect by faculty

	University of Louisiana at Lafayette	Peer Institutions
Strongly disagree	6.67%	1.50%
Disagree	1.67%	5.24%
Neutral	8.33%	13.26%
Agree	40.00%	34.27%
Strongly agree	43.33%	41.96%
N/A	0.00%	3.78%

As an international student, I am treated with respect by staff

	University of Louisiana at Lafayette	Peer Institutions
Strongly disagree	6.67%	1.25%
Disagree	0.00%	2.18%
Neutral	13.33%	16.97%
Agree	35.00%	33.84%
Strongly agree	45.00%	41.30%
N/A	0.00%	4.45%

As an international student, I am treated with respect by administrators

	University of Louisiana at Lafayette	Peer Institutions
Strongly disagree	6.67%	2.81%
Disagree	0.00%	2.27%
Neutral	11.67%	14.14%
Agree	36.67%	34.53%
Strongly agree	45.00%	41.48%
N/A	0.00%	4.77%

As an international student, I am treated with respect in the classroom

	University of Louisiana at Lafayette	Peer Institutions
Strongly disagree	6.67%	2.32%
Disagree	3.33%	2.50%
Neutral	11.67%	15.05%
Agree	35.00%	36.46%
Strongly agree	43.33%	39.72%
N/A	0.00%	3.95%



Campus Diversity

How important, in your opinion, is diversity and inclusion to the campus leadership?

	University of Louisiana at Lafayette	Peer Institutions
Not at all important	3.12%	3.98%
Not that important	3.26%	3.91%
Neutral	11.26%	8.91%
Somewhat important	19.40%	19.77%
Very important	60.52%	60.78%
N/A	2.44%	2.66%

How well does our institution promote racial/cultural interaction between different groups?

	University of Louisiana at Lafayette	Peer Institutions
Not at all	2.17%	2.35%
Not very well	8.56%	7.84%
Neutral	18.61%	14.12%
Somewhat	28.67%	31.22%
Very well	32.88%	37.02%
N/A	9.10%	7.45%

How welcoming is our campus to the following groups?

African Americans/Blacks

	University of Louisiana at Lafayette	Peer Institutions
Not at all	0.55%	0.93%
Not very	2.20%	4.42%
Neutral	11.02%	9.20%
Somewhat	18.46%	17.03%
Very	52.20%	41.73%
N/A	15.56%	26.69%

Asian Americans

	University of Louisiana at Lafayette	Peer Institutions
Not at all	0.69%	0.48%
Not very	2.62%	2.86%
Neutral	15.56%	10.69%
Somewhat	16.25%	17.79%
Very	41.05%	38.62%
N/A	23.83%	29.55%

Current military and veterans

	University of Louisiana at Lafayette	Peer Institutions
Not at all	0.55%	0.46%
Not very	1.24%	1.29%
Neutral	13.54%	9.82%
Somewhat	13.26%	12.99%
Very	49.72%	44.28%
N/A	21.69%	31.17%

First-generation students

	University of Louisiana at Lafayette	Peer Institutions
Not at all	0.83%	0.46%
Not very	1.10%	2.60%
Neutral	13.26%	10.09%
Somewhat	15.06%	15.10%
Very	55.80%	46.39%
N/A	13.95%	25.36%

spanics/Latinx		
	University of Louisiana at Lafayette	Peer Institutions
Not at all	0.70%	0.52%
Not very	2.23%	3.28%
Neutral	17.66%	10.66%
Somewhat	15.16%	17.15%
Very	41.03%	38.37%
N/A	23.23%	30.01%

ternational students and employees		
	University of Louisiana at Lafayette	Peer Institutions
Not at all	1.10%	0.70%
Not very	1.93%	3.21%
Neutral	13.95%	10.95%
Somewhat	15.75%	15.72%
Very	44.89%	41.25%
N/A	22.38%	28.16%

LGBTQIA+ people University of Peer Louisiana at Institutions Lafayette Not at all 0.83% 0.73% 4.96% 3.38% Not very Neutral 14.46% 12.49% Somewhat 19.00% 19.56%

44.63%

15.56%

37.19%

27.20%

Very

N/A

iddle Eastern people		
	University of Louisiana at Lafayette	Peer Institutions
Not at all	0.97%	0.86%
Not very	3.73%	4.19%
Neutral	16.87%	12.91%
Somewhat	15.77%	15.09%
Very	37.90%	34.62%
N/A	24.76%	32.31%

luslims		
	University of Louisiana at Lafayette	Peer Institutions
Not at all	0.97%	0.89%
Not very	4.83%	4.94%
Neutral	15.75%	13.38%
Somewhat	17.27%	14.59%
Very	36.74%	32.95%
N/A	24.45%	33.25%

tive Americans/Alaska Natives		
	University of Louisiana at Lafayette	Peer Institutions
Not at all	0.69%	0.89%
Not very	2.35%	2.82%
Neutral	18.65%	12.60%
Somewhat	14.23%	12.50%
Very	36.46%	34.34%
N/A	27.62%	36.85%

Native Hawaiians/Pacific Islanders

	University of Louisiana at Lafayette	Peer Institutions
Not at all	0.69%	0.76%
Not very	2.21%	2.24%
Neutral	17.98%	12.71%
Somewhat	12.72%	12.18%
Very	37.07%	34.90%
N/A	29.32%	37.22%

People with disabilities

	_	University of Louisiana at Lafayette	Peer Institutions
Not at all		1.10%	1.58%
Not very		4.95%	5.25%
Neutral		14.84%	12.58%
Somewhat		17.17%	17.43%
Very		47.53%	36.83%
N/A		14.42%	26.32%

University of Louisiana at Lafayette Not at all 3.32% 2.10% Not very 3.60% 3.94%

	Lafayette	
Not at all	3.32%	2.10%
Not very	3.60%	3.94%
Neutral	20.78%	14.36%
Somewhat	8.31%	9.99%
Very	24.52%	27.05%
N/A	39.47%	42.56%

Whites		
	University of Louisiana at Lafayette	Peer Institutions
Not at all	1.38%	0.94%
Not very	1.52%	1.55%
Neutral	9.64%	7.93%
Somewhat	7.85%	9.47%
Very	71.35%	64.38%
N/A	8.26%	15.73%

Women

Not at all 0.41% 0.54% Not very 2.06% 2.00% Neutral 12.52% 11.04% Somewhat 18.71% 19.07% Very 57.63% 49.73% N/A 8.67% 17.62%			
Not very 2.06% 2.00% Neutral 12.52% 11.04% Somewhat 18.71% 19.07% Very 57.63% 49.73%		Louisiana at	
Neutral 12.52% 11.04% Somewhat 18.71% 19.07% Very 57.63% 49.73%	Not at all	0.41%	0.54%
Somewhat 18.71% 19.07% Very 57.63% 49.73%	Not very	2.06%	2.00%
Very 57.63% 49.73%	Neutral	12.52%	11.04%
	Somewhat	18.71%	19.07%
N/A 8.67% 17.62%	Very	57.63%	49.73%
	N/A	8.67%	17.62%

The following groups should be required to participate in diversity training.

Administrative leadership

	University of Louisiana at Lafayette	Peer Institutions
Strongly disagree	5.20%	4.77%
Disagree	3.01%	2.97%
Neutral	9.99%	8.88%
Agree	21.34%	21.43%
Strongly agree	55.27%	57.92%
N/A	5.20%	4.03%

Faculty

	University of Louisiana at Lafayette	Peer Institutions
Strongly disagree	5.20%	4.95%
Disagree	3.01%	3.03%
Neutral	9.58%	9.21%
Agree	22.30%	22.43%
Strongly agree	55.27%	56.59%
N/A	4.65%	3.79%

aff		
	University of Louisiana at Lafayette	Peer Institutions
Strongly disagree	5.23%	5.00%
Disagree	3.44%	3.27%
Neutral	9.78%	10.36%
Agree	23.28%	23.63%
Strongly agree	53.44%	54.00%
N/A	4.82%	3.74%

tudents		
	University of Louisiana at Lafayette	Peer Institutions
Strongly disagree	8.37%	7.19%
Disagree	4.66%	5.68%
Neutral	15.09%	15.02%
Agree	23.73%	25.10%
Strongly agree	42.94%	43.17%
N/A	5.21%	3.84%

Residence Assistants

	University of Louisiana at Lafayette	Peer Institutions
Strongly disagree	5.75%	5.07%
Disagree	2.88%	3.01%
Neutral	11.10%	10.07%
Agree	23.97%	23.16%
Strongly agree	50.82%	54.44%
N/A	5.48%	4.25%

How would you categorize the level of interactions among racial/ethnic groups?

On campus

	University of Louisiana at Lafayette	Peer Institutions
Not at all interactive	2.19%	1.78%
Not very interactive	6.86%	9.59%
Neutral	15.78%	12.65%
Somewhat interactive	33.61%	31.97%
Very interactive	30.59%	23.58%
N/A	10.97%	20.44%

In residence halls

	University of Louisiana at Lafayette	Peer Institutions
Not at all interactive	1.92%	1.79%
Not very interactive	5.62%	6.69%
Neutral	17.70%	12.68%
Somewhat interactive	23.18%	20.79%
Very interactive	23.87%	18.79%
N/A	27.71%	39.26%

In campus dining areas

	University of Louisiana at Lafayette	Peer Institutions
Not at all interactive	2.34%	2.18%
Not very interactive	7.69%	7.42%
Neutral	17.72%	12.69%
Somewhat interactive	24.86%	22.11%
Very interactive	25.00%	20.12%
N/A	22.39%	35.47%

During student activities on campus

	University of Louisiana at Lafayette	Peer Institutions
Not at all interactive	1.93%	1.93%
Not very interactive	5.09%	7.62%
Neutral	15.96%	13.23%
Somewhat interactive	29.85%	24.06%
Very interactive	31.09%	21.28%
N/A	16.09%	31.87%

During sporting events on campus

	University of Louisiana at Lafayette	Peer Institutions
Not at all interactive	1.23%	1.63%
Not very interactive	4.66%	5.14%
Neutral	16.32%	12.69%
Somewhat interactive	24.55%	21.30%
Very interactive	33.88%	22.90%
N/A	19.34%	36.33%



Personal Experiences of Discrimination/Bias/Harassment

To what extent do you agree or disagree with the following statements regarding our institution's responsiveness to a report of discrimination/bias/harassment?

Our campus would take a report seriously

	University of Louisiana at Lafayette	Peer Institutions
Strongly disagree	4.06%	2.82%
Disagree	10.08%	6.40%
Neutral	17.93%	19.19%
Agree	31.65%	30.81%
Strongly agree	26.75%	27.57%
N/A	9.52%	13.21%

My privacy would be maintained if I were to file a report

	University of Louisiana at Lafayette	Peer Institutions
Strongly disagree	3.08%	2.50%
Disagree	6.02%	5.00%
Neutral	22.27%	17.99%
Agree	31.51%	31.39%
Strongly agree	24.93%	27.98%
N/A	12.18%	15.15%

Our institution would take steps to protect my safety if I were to file a report

	University of Louisiana at Lafayette	Peer Institutions
Strongly disagree	4.92%	2.93%
Disagree	7.59%	5.10%
Neutral	20.53%	21.49%
Agree	30.24%	29.52%
Strongly agree	25.74%	27.01%
N/A	10.97%	13.96%

I know where to file a report

	University of Louisiana at Lafayette	Peer Institutions
Strongly disagree	13.46%	13.51%
Disagree	22.72%	25.19%
Neutral	17.81%	16.43%
Agree	20.34%	19.35%
Strongly agree	19.35%	17.35%
N/A	6.31%	8.17%

People who file reports are treated fairly during an investigation

	University of Louisiana at Lafayette	Peer Institutions
Strongly disagree	4.22%	2.59%
Disagree	7.31%	4.68%
Neutral	29.68%	28.68%
Agree	19.55%	20.82%
Strongly agree	17.44%	17.73%
N/A	21.80%	25.50%

People accused of committing an offense are treated fairly during an investigation

	University of Louisiana at Lafayette	Peer Institutions
Strongly disagree	4.63%	2.84%
Disagree	7.02%	4.50%
Neutral	29.63%	29.19%
Agree	18.68%	20.02%
Strongly agree	16.57%	17.01%
N/A	23.46%	26.44%

Have you experienced any of the following while at our institution? Check all that apply.

	University of Louisiana at Lafayette	Peer Institutions
An illegal act	7.20%	12.85%
Bullying	9.19%	12.61%
Discrimination/bias/harassment based on age	3.68%	6.44%
Based on gender	12.71%	13.10%
Based on gender identity/expression	6.58%	7.97%
Based on race/ethnicity	13.02%	14.92%
Based on lack of English language proficiency (foreign accent)	3.68%	9.15%
Based on national origin	2.60%	1.98%
Based on a disability	3.52%	6.78%
Based on veteran status	0.15%	1.14%
Based on religion/worldview/spiritual affiliation	11.18%	10.02%
Based on a medical condition or illness	2.76%	5.03%
Based on socioeconomic status	3.83%	6.91%
Based on sexual identity/orientation	8.42%	7.97%
Based on political views	13.32%	15.86%
Based on genetic information	0.61%	0.54%
Based on pregnancy	1.53%	0.71%
Retaliation	1.99%	3.52%
Sexual assault	3.98%	6.30%
Other	1.84%	1.25%
None of the above	62.94%	62.11%

Who caused the offense(s)? Check all that apply.

	University of Louisiana at Lafayette	Peer Institutions
Athletic coach	1.30%	1.57%
Campus police	1.74%	5.51%
Faculty member	33.91%	33.90%
Member of the surrounding community	23.91%	17.76%
Parent of a student	4.78%	5.29%
Senior administrator (vice president or dean)	2.61%	2.31%
Other administrator	4.35%	6.55%
Staff member	13.91%	18.34%
Student	72.17%	80.55%

Have you ever reported any incident(s) of discrimination/bias/harassment?

	University of Louisiana at Lafayette	Peer Institutions
Yes	12.76%	12.54%
No	88.89%	87.55%

Who did you report the incident(s) to? Check all that apply.


	University of Louisiana at Lafayette	Peer Institutions
Athletic department	0.00%	3.96%
Campus health center	3.57%	3.72%
Campus ministry	7.14%	1.11%
Campus police	32.14%	31.14%
Chief diversity officer	10.71%	7.78%
Counseling center	7.14%	10.14%
Equal Employment Opportunity office	7.14%	3.71%
Faculty member	50.00%	55.54%
Family member	17.86%	18.16%
Friend	28.57%	38.87%
Human resources	10.71%	6.73%
Legal department	0.00%	4.26%
NAACP	0.00%	1.11%
Off-campus police	3.57%	6.30%
Off-campus healthcare professional	0.00%	7.00%
Office of Civil Rights	0.00%	2.22%
Ombuds	0.00%	9.66%
Senior administrator	14.29%	12.85%
Title IX coordinator	32.14%	16.61%

If you have filed a written complaint in the past two years, what was the result?

My complaint was taken seriously	18.52%	24.09%
Criminal action was taken	7.41%	2.10%
My complaint was addressed but not resolved to my satisfaction	37.04%	35.99%
Nothing was done	48.15%	42.93%
It's still in process	11.11%	8.20%
My complaint was resolved to my satisfaction	7.41%	8.17%
My complaint was dismissed	14.81%	11.72%

Why didn't you report the incident(s)? Check all that apply.

	University of Louisiana at Lafayette	Peer Institutions
I decided it wasn't important enough	49.75%	45.90%
There was not enough evidence	31.98%	34.63%
I feared retaliation	21.32%	25.14%
I didn't feel anything would happen	51.27%	51.45%
The offender asked me not to	1.02%	2.00%
The offender is no longer here	5.08%	5.94%
There was too much pressure by my friends/peers not to report	2.03%	3.32%
There was too much pressure from administrators/faculty/staff not to report	2.54%	2.95%
There was too much pressure from my family not to report	1.52%	1.48%
I feared being expelled	2.54%	4.36%
I felt it was my fault	9.64%	4.71%
I had no witnesses to support me	24.87%	18.58%
The process to file a complaint was not secure	9.64%	7.47%
I didn't think the school would support me	31.98%	24.61%
I was embarrassed	16.75%	11.60%



Safety on Campus and in the Community

To what extent do you agree or disagree with the following statements about safety on/off campus?

I feel safe on campus

	University of Louisiana at Lafayette	Peer Institutions
Strongly disagree	2.26%	1.47%
Disagree	10.17%	4.41%
Neutral	22.46%	12.89%
Agree	39.27%	42.32%
Strongly agree	22.88%	27.12%
N/A	2.97%	11.80%

I feel safe off campus

	University of Louisiana at Lafayette	Peer Institutions
Strongly disagree	4.38%	4.27%
Disagree	13.56%	13.79%
Neutral	29.38%	23.24%
Agree	33.47%	31.48%
Strongly agree	16.95%	16.30%
N/A	2.26%	10.92%

My family feels I am safe on campus

	University of Louisiana at Lafayette	Peer Institutions
Strongly disagree	2.42%	1.38%
Disagree	6.55%	4.66%
Neutral	21.23%	13.20%
Agree	39.74%	39.67%
Strongly agree	20.51%	23.81%
N/A	9.54%	17.29%

My family feels I am safe off campus

	University of Louisiana at Lafayette	Peer Institutions
Strongly disagree	3.54%	4.78%
Disagree	12.46%	12.21%
Neutral	27.62%	21.32%
Agree	32.44%	29.48%
Strongly agree	16.01%	16.13%
N/A	7.93%	16.10%

People are supportive of other people who have experienced incidents of physical confrontation

	University of Louisiana at Lafayette	Peer Institutions
Strongly disagree	1.13%	0.84%
Disagree	3.69%	2.93%
Neutral	20.99%	17.53%
Agree	35.18%	32.86%
Strongly agree	22.98%	20.62%
N/A	16.03%	25.22%

People are supportive of other people who have experienced incidents of emotional confrontation

	University of Louisiana at Lafayette	Peer Institutions
Strongly disagree	1.00%	1.25%
Disagree	4.69%	3.05%
Neutral	19.06%	17.32%
Agree	36.56%	33.60%
Strongly agree	24.18%	21.85%
N/A	14.51%	22.93%

To what extent do you agree or disagree with the following statements regarding campus police?

Campus police should be required to participate in ongoing diversity training

	University of Louisiana at Lafayette	Peer Institutions
Strongly disagree	4.26%	3.05%
Disagree	2.70%	2.31%
Neutral	8.52%	10.69%
Agree	21.02%	21.62%
Strongly agree	59.09%	50.14%
N/A	4.40%	12.19%

Campus police should be reflective of the diversity of our students

	University of Louisiana at Lafayette	Peer Institutions
Strongly disagree	3.56%	3.18%
Disagree	1.85%	2.74%
Neutral	10.67%	11.81%
Agree	23.33%	23.50%
Strongly agree	55.05%	47.36%
N/A	5.55%	11.42%

Campus police should be armed at all times

	University of Louisiana at Lafayette	Peer Institutions
Strongly disagree	6.82%	9.85%
Disagree	10.09%	10.47%
Neutral	23.86%	21.99%
Agree	23.72%	21.60%
Strongly agree	31.11%	25.84%
N/A	4.40%	10.25%

Which of the following safety measures would make you feel safe on campus? Check all that apply.

	University of Louisiana at Lafayette	Peer Institutions
A policy banning guns on campus	51.34%	46.16%
Ability to anonymously report concerns about a student or employee	73.74%	77.44%
Bike or foot patrol campus police	45.10%	44.02%
Designated walking/bike paths	55.79%	58.83%
Efforts to keep non-students or non-employees off campus	39.61%	31.38%
Emergency call boxes	59.94%	69.63%
Emergency services for incidents of sexual assault	59.05%	66.57%
Escorts to other buildings on campus	41.39%	44.19%
Information about emergency procedures in case of a campus lockdown, extreme weather, etc.	55.04%	63.35%
Interior lighting in campus buildings after dark	59.50%	64.77%
Maintenance of improperly working safety items	59.20%	64.24%
Parking lot attendants	35.91%	29.22%
Parking lot lighting	73.44%	80.52%
Quick response by administration to campus emergencies	53.41%	62.71%
Shuttle bus waiting areas	45.70%	44.19%
Street lighting	72.85%	77.67%
Surveillance cameras	68.25%	68.39%
Volunteer designated drivers	27.74%	30.77%
Walkway lighting	68.10%	74.65%



Student Outreach

To what extent are you satisfied with the following opportunities for students at our institution?

Need-based scholarships

	University of Louisiana at Lafayette	Peer Institutions
Very dissatisfied	6.77%	7.15%
Somewhat dissatisfied	9.80%	12.13%
Neutral	22.77%	18.78%
Somewhat satisfied	23.49%	26.50%
Very satisfied	21.61%	16.74%
N/A	15.56%	18.70%

Merit-based scholarships

	University of Louisiana at Lafayette	Peer Institutions
Very dissatisfied	5.78%	6.23%
Somewhat dissatisfied	8.67%	10.19%
Neutral	19.36%	19.08%
Somewhat satisfied	25.00%	27.45%
Very satisfied	26.59%	20.74%
N/A	14.60%	16.33%

Free tutoring support

	University of Louisiana at Lafayette	Peer Institutions
Very dissatisfied	1.44%	2.07%
Somewhat dissatisfied	2.60%	3.26%
Neutral	15.15%	16.03%
Somewhat satisfied	20.63%	23.60%
Very satisfied	49.49%	36.84%
N/A	10.68%	18.21%

Summer bridge programs to aid in certain academic areas

	University of Louisiana at Lafayette	Peer Institutions
Very dissatisfied	1.73%	1.53%
Somewhat dissatisfied	3.03%	2.71%
Neutral	25.25%	25.66%
Somewhat satisfied	14.72%	15.65%
Very satisfied	23.81%	14.69%
N/A	31.46%	39.77%

Emergency funding for students experiencing financial distress

	University of Louisiana at Lafayette	Peer Institutions
Very dissatisfied	6.63%	6.14%
Somewhat dissatisfied	9.80%	8.54%
Neutral	22.77%	20.66%
Somewhat satisfied	15.27%	18.69%
Very satisfied	22.19%	19.44%
N/A	23.34%	26.53%

Community service opportunities

	University of Louisiana at Lafayette	Peer Institutions
Very dissatisfied	1.59%	1.15%
Somewhat dissatisfied	5.35%	4.15%
Neutral	19.94%	23.00%
Somewhat satisfied	23.99%	25.46%
Very satisfied	34.83%	22.88%
N/A	14.31%	23.37%

Available faculty mentors

	University of Louisiana at Lafayette	Peer Institutions
Very dissatisfied	2.73%	2.87%
Somewhat dissatisfied	7.18%	6.92%
Neutral	19.83%	20.58%
Somewhat satisfied	23.99%	27.76%
Very satisfied	33.91%	25.38%
N/A	12.36%	16.50%

Open campus dialogue sessions

	University of Louisiana at Lafayette	Peer Institutions
Very dissatisfied	3.61%	2.78%
Somewhat dissatisfied	5.92%	5.59%
Neutral	26.16%	26.80%
Somewhat satisfied	16.47%	18.99%
Very satisfied	23.27%	16.38%
N/A	24.57%	29.46%

Meetings between students and administrators

	University of Louisiana at Lafayette	Peer Institutions
Very dissatisfied	4.17%	4.30%
Somewhat dissatisfied	6.04%	7.97%
Neutral	23.17%	22.14%
Somewhat satisfied	22.73%	24.20%
Very satisfied	31.37%	21.52%
N/A	12.52%	19.88%

Accessible academic counselors

Very dissatisfied4.90%Somewhat dissatisfied5.91%Neutral19.45%	Peer Institutions
Somewhat dissatisfied 5.91%	
	4.17%
Neutral 19.45%	8.16%
	17.07%
Somewhat satisfied 23.49%	27.06%
Very satisfied 35.45%	30.63%
N/A 10.81%	12.91%

Accessible career counselors

	University of Louisiana at Lafayette	Peer Institutions
Very dissatisfied	3.61%	3.25%
Somewhat dissatisfied	6.79%	6.65%
Neutral	20.66%	21.40%
Somewhat satisfied	20.23%	23.51%
Very satisfied	34.10%	24.05%
N/A	14.60%	21.14%

Knowledgeable academic counselors

	University of Louisiana at Lafayette	Peer Institutions
Very dissatisfied	5.48%	4.86%
Somewhat dissatisfied	7.07%	8.44%
Neutral	20.63%	17.44%
Somewhat satisfied	23.23%	26.30%
Very satisfied	33.19%	30.15%
N/A	10.39%	12.81%

Knowledgeable career counselors

	University of Louisiana at Lafayette	Peer Institutions
Very dissatisfied	3.18%	3.24%
Somewhat dissatisfied	5.49%	5.43%
Neutral	22.69%	22.78%
Somewhat satisfied	19.94%	22.93%
Very satisfied	33.24%	23.83%
N/A	15.46%	21.79%

Social media engagement


	University of Louisiana at Lafayette	Peer Institutions
Very dissatisfied	2.16%	1.90%
Somewhat dissatisfied	2.74%	3.81%
Neutral	20.20%	27.20%
Somewhat satisfied	21.93%	23.49%
Very satisfied	39.39%	21.02%
N/A	13.56%	22.59%

Faculty office hours

	University of Louisiana at Lafayette	Peer Institutions
Very dissatisfied	2.60%	2.35%
Somewhat dissatisfied	4.48%	5.72%
Neutral	19.94%	20.33%
Somewhat satisfied	29.91%	32.08%
Very satisfied	36.56%	27.77%
N/A	6.50%	11.75%

Easy communication with faculty

	University of Louisiana at Lafayette	Peer Institutions
Very dissatisfied	3.03%	3.27%
Somewhat dissatisfied	6.77%	6.87%
Neutral	17.44%	17.01%
Somewhat satisfied	27.38%	31.43%
Very satisfied	39.77%	33.81%
N/A	5.62%	7.63%



Overall Campus Experience

To what extent do you agree or disagree with the following statements about the overall climate on our campus?

Our school engages with external communities to understand their interests and respond to their needs

	University of Louisiana at Lafayette	Peer Institutions
Strongly disagree	2.66%	2.67%
Disagree	6.36%	7.94%
Neutral	27.07%	27.45%
Agree	29.73%	29.35%
Strongly agree	18.79%	13.65%
N/A	15.38%	18.95%

Goals of the university are relevant to preparation for the world students will graduate into

	University of Louisiana at Lafayette	Peer Institutions
Strongly disagree	4.28%	2.93%
Disagree	7.83%	6.83%
Neutral	21.86%	20.90%
Agree	34.27%	39.88%
Strongly agree	22.90%	19.80%
N/A	8.86%	9.67%

Our campus is diverse

	University of Louisiana at Lafayette	Peer Institutions
Strongly disagree	2.50%	0.71%
Disagree	3.83%	2.21%
Neutral	14.58%	13.45%
Agree	37.85%	41.06%
Strongly agree	36.23%	37.96%
N/A	5.01%	4.60%

Our campus is inclusive

	University of Louisiana at Lafayette	Peer Institutions
Strongly disagree	2.97%	1.69%
Disagree	6.24%	4.70%
Neutral	21.10%	18.46%
Agree	36.11%	39.93%
Strongly agree	27.93%	28.31%
N/A	5.65%	6.92%

Our school puts too much emphasis on diversity

	University of Louisiana at Lafayette	Peer Institutions
Strongly disagree	17.23%	19.09%
Disagree	23.71%	23.75%
Neutral	21.35%	22.95%
Agree	14.87%	11.99%
Strongly agree	16.20%	10.80%
N/A	6.63%	11.43%

I would recommend my campus to high school students

	University of Louisiana at Lafayette	Peer Institutions
Strongly disagree	2.95%	3.67%
Disagree	4.86%	4.92%
Neutral	19.00%	17.40%
Agree	36.52%	36.45%
Strongly agree	32.99%	29.65%
N/A	3.68%	7.91%

The welfare of our school takes precedence over donor demands, investment matters, and political interests

	University of Louisiana at Lafayette	Peer Institutions
Strongly disagree	6.51%	8.68%
Disagree	8.43%	9.76%
Neutral	27.96%	30.19%
Agree	21.01%	17.56%
Strongly agree	17.46%	14.07%
N/A	18.64%	19.74%

Inclusiveness is a core value of our institution's mission

	University of Louisiana at Lafayette	Peer Institutions
Strongly disagree	2.96%	3.25%
Disagree	6.95%	5.66%
Neutral	23.52%	27.77%
Agree	34.32%	31.20%
Strongly agree	23.22%	17.45%
N/A	9.02%	14.69%

Support for my advancement and success is evident in my classes

	University of Louisiana at Lafayette	Peer Institutions
Strongly disagree	2.83%	2.60%
Disagree	6.55%	5.50%
Neutral	22.92%	19.96%
Agree	36.16%	37.86%
Strongly agree	26.04%	25.32%
N/A	5.51%	8.75%

I would recommend my campus to someone considering transferring from another college

	University of Louisiana at Lafayette	Peer Institutions
Strongly disagree	3.27%	3.93%
Disagree	4.46%	5.12%
Neutral	21.55%	18.61%
Agree	36.85%	36.75%
Strongly agree	29.72%	28.74%
N/A	4.16%	6.86%

I am satisfied with the quality of the education I am receiving

	University of Louisiana at Lafayette	Peer Institutions
Strongly disagree	2.22%	3.38%
Disagree	5.32%	7.65%
Neutral	22.30%	16.98%
Agree	40.18%	40.84%
Strongly agree	26.74%	26.91%
N/A	3.25%	4.25%

Courses I have taken actively foster an appreciation for diversity

	University of Louisiana at Lafayette	Peer Institutions
Strongly disagree	3.25%	2.52%
Disagree	7.84%	7.10%
Neutral	25.00%	26.06%
Agree	30.62%	32.11%
Strongly agree	23.22%	20.46%
N/A	10.06%	11.75%

Faculty accept my points of view even if they disagree with them

	University of Louisiana at Lafayette	Peer Institutions
Strongly disagree	4.76%	3.34%
Disagree	5.21%	6.90%
Neutral	25.74%	25.48%
Agree	31.10%	32.48%
Strongly agree	20.98%	18.41%
N/A	12.20%	13.40%

I am satisfied overall with the faculty

	University of Louisiana at Lafayette	Peer Institutions
Strongly disagree	2.81%	2.39%
Disagree	6.95%	5.75%
Neutral	19.97%	18.83%
Agree	39.20%	42.23%
Strongly agree	27.96%	26.42%
N/A	3.11%	4.38%

Public announcements regarding internal communications and practices are honest and truthful

	University of Louisiana at Lafayette	Peer Institutions
Strongly disagree	3.12%	2.98%
Disagree	4.61%	5.28%
Neutral	24.22%	25.74%
Agree	31.95%	32.54%
Strongly agree	22.44%	19.26%
N/A	13.67%	14.20%

The process by which my voice can be heard is effective

	University of Louisiana at Lafayette	Peer Institutions
Strongly disagree	4.76%	4.06%
Disagree	9.38%	7.64%
Neutral	29.46%	29.41%
Agree	24.85%	26.06%
Strongly agree	17.41%	15.03%
N/A	14.14%	17.79%

The president is effective at communicating with people who share my background

	University of Louisiana at Lafayette	Peer Institutions
Strongly disagree	5.80%	4.57%
Disagree	5.51%	5.59%
Neutral	28.13%	27.20%
Agree	20.68%	25.55%
Strongly agree	18.30%	16.98%
N/A	21.58%	20.12%

Leaders are held to appropriate measures of accountability and responsibility for campus climate

	University of Louisiana at Lafayette	Peer Institutions
Strongly disagree	4.78%	4.75%
Disagree	7.01%	7.85%
Neutral	26.87%	28.32%
Agree	26.87%	25.32%
Strongly agree	19.40%	15.48%
N/A	15.07%	18.29%

To what extent do you agree or disagree that your classroom experiences include the following?

The faculty creates a safe and welcoming environment for everyone in the classroom

	University of Louisiana at Lafayette	Peer Institutions
Strongly disagree	1.92%	1.34%
Disagree	5.03%	3.58%
Neutral	19.38%	13.80%
Agree	38.02%	43.40%
Strongly agree	30.47%	30.70%
N/A	5.18%	7.18%

I feel safe among other students expressing my views and opinions in the classroom

	University of Louisiana at Lafayette	Peer Institutions
Strongly disagree	4.59%	3.26%
Disagree	9.91%	8.16%
Neutral	21.30%	18.01%
Agree	33.88%	36.80%
Strongly agree	24.70%	25.88%
N/A	5.62%	7.90%

Students of all backgrounds are interacting together in the classroom on campus

	University of Louisiana at Lafayette	Peer Institutions
Strongly disagree	2.51%	2.23%
Disagree	3.98%	5.36%
Neutral	15.93%	16.40%
Agree	40.41%	38.33%
Strongly agree	31.42%	27.46%
N/A	5.75%	10.22%

To what extent do you agree or disagree with the following statements about your overall learning experience here?

My wor	kload	l is too	heavy
III WOI	Mode	113 600	Houry

	University of Louisiana at Lafayette	Peer Institutions
Strongly disagree	2.79%	3.36%
Disagree	16.59%	19.96%
Neutral	35.54%	35.97%
Agree	25.55%	25.12%
Strongly agree	16.59%	11.13%
N/A	2.94%	4.49%

I am satisfied with my school/life balance

	University of Louisiana at Lafayette	Peer Institutions
Strongly disagree	7.20%	9.31%
Disagree	22.61%	26.12%
Neutral	24.08%	24.68%
Agree	31.72%	26.85%
Strongly agree	11.75%	8.78%
N/A	2.64%	4.29%

I have experienced microaggressions on campus University of Louisiana at Lafayette Peer Institution

	Louisiana at Lafayette	Institutions
Strongly disagree	16.32%	16.31%
Disagree	23.82%	19.30%
Neutral	19.85%	17.20%
Agree	16.03%	11.20%
Strongly agree	7.50%	6.24%
N/A	16.47%	29.76%

There are too many expectations of me

	University of Louisiana at Lafayette	Peer Institutions
Strongly disagree	7.65%	7.62%
Disagree	23.68%	26.90%
Neutral	30.29%	30.52%
Agree	23.53%	17.34%
Strongly agree	9.85%	7.78%
N/A	5.00%	9.86%

There is a great sense of belonging

	University of Louisiana at Lafayette	Peer Institutions
Strongly disagree	6.77%	5.31%
Disagree	10.31%	12.77%
Neutral	29.46%	30.17%
Agree	32.99%	27.80%
Strongly agree	15.61%	10.92%
N/A	4.86%	13.04%

This is a hostile study/living environment

	University of Louisiana at Lafayette	Peer Institutions
Strongly disagree	24.67%	26.31%
Disagree	36.63%	28.88%
Neutral	18.46%	16.68%
Agree	7.39%	5.55%
Strongly agree	4.87%	3.78%
N/A	7.98%	18.81%

I want to leave this campus

	University of Louisiana at Lafayette	Peer Institutions
Strongly disagree	34.12%	31.79%
Disagree	28.09%	23.53%
Neutral	17.21%	15.05%
Agree	7.35%	6.71%
Strongly agree	6.76%	6.04%
N/A	6.47%	16.90%



Student Demographics

What is your gender?

	University of Louisiana at Lafayette	Peer Institutions
Female	64.75%	65.68%
Male	31.08%	30.54%
Non-binary/nonconforming	5.18%	2.33%
Transgender man	1.15%	0.44%
Transgender woman	0.43%	0.49%

What is your race/ethnicity?

	University of Louisiana at Lafayette	Peer Institutions
African American/Black	29.18%	11.12%
Asian American/Asian	7.48%	6.75%
Hispanic/Latinx	2.64%	6.18%
Multiracial	3.67%	3.21%
Native American/Alaska Native	1.03%	0.83%
Native Hawaiian/Pacific Islander	0.15%	0.24%
White	55.87%	72.77%

What is your age?		
	University of Louisiana at Lafayette	Peer Institutions
20 or younger	51.29%	31.47%
21-25	26.14%	34.85%
26-30	8.29%	10.42%
31-40	6.86%	11.45%
41-50	4.43%	8.21%
51 or older	3.00%	3.61%

hat is your marital status?		
	University of Louisiana at Lafayette	Peer Institutions
Single	85.41%	71.87%
Married	11.30%	21.00%
Separated	0.29%	0.37%
Divorced	1.57%	2.51%
Partnered/civil union	1.29%	4.02%
Widowed	0.14%	0.23%

What is your citizenship status?

	University of Louisiana at Lafayette	Peer Institutions
Born in the U.S.	89.27%	92.04%
Naturalized U.S. citizen	2.00%	2.21%
Permanent resident	0.57%	1.41%
International (F-1, J-1, etc.)	8.15%	4.34%

Where do you live during the academic year?

	University of Louisiana at Lafayette	Peer Institutions
On-campus housing	36.62%	25.47%
Off-campus housing	29.61%	37.20%
With relatives	21.32%	15.76%
Own my own home	10.44%	24.58%
Renting an apartment, house or condo	17.74%	19.07%
Currently homeless	0.14%	0.18%

If you are employed during the academic year, how many hours do you work per week?

	University of Louisiana at Lafayette	Peer Institutions
1-10	11.98%	10.07%
11-20	30.59%	24.44%
21-30	14.86%	14.97%
31-40	7.36%	11.48%
41 or over	6.35%	7.37%
I am not employed	28.86%	31.67%



Contact Us

Campus Climate Surveys, LLC 10013 Laureate Way Bethesda, MD 20814

> 301.219.6464 viewfindersurveys.com